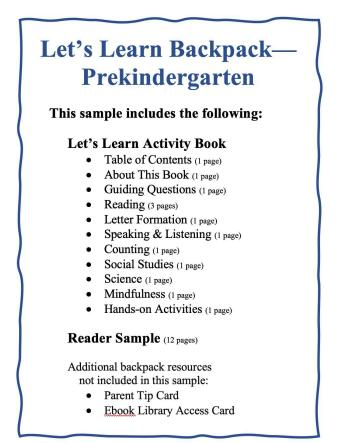
Sample Pages from



Created by Teachers for Teachers and Students

Thanks for checking us out. Please call us at **800-858-7339** with questions or feedback or to order this product. You can also order this product online at **www.tcmpub.com**.

For correlations to state standards, please visit **www.tcmpub.com/administrators/correlations**



To Create a World in which Children Love to Learn!



| About This Book / Sobre este libro |
|---|
| Guiding Questions / Preguntas orientadoras 12 |
| Unit 1 / <i>Unidad 1</i> |
| Unit 2 / <i>Unidad 2</i> |
| Unit 3 / <i>Unidad 3</i> |
| Unit 4 / <i>Unidad 4</i> |
| Unit 5 / <i>Unidad 5</i> |
| Unit 6 / <i>Unidad 6</i> |
| Reading Log / <i>Registro de lectura</i> |
| Digital Resources / <i>Recursos digitales</i> |



About This Book

Welcome to *Let's Learn!* You can use this book at school or home. The activities are based on educational standards. You will practice lots of important skills and concepts.



Guiding Questions



Preguntas orientadoras

Unidad 1: Tú mismo ¿Qué me hace especial?

Unidad 2: Familias ¿Qué constituye a una familia?

> Unidad 3: Amigos ¿Qué te convierte en un buen amigo?

Unidad 4: Animales ¿Qué hace que los animales sean tan geniales?

> Unidad 5: Comidas ċCuáles son mis comidas preferidas?

Unidad 6: Juguetes ¿Cuáles son mis juguetes favoritos?



No one else is just like me. I am special, you can see.

No one has my special face with eyes and nose and mouth in place.

No one has my special skin. Only I can make this grin.

Continued

UNI

Reading

Special Me (cont.) No one else can move like me to clap or jump or climb a tree.

I am special. I am me. I help my friends when they need me.

I am special! It's so true. I am special, and so are you!



INIT

Reading

Title Special Me

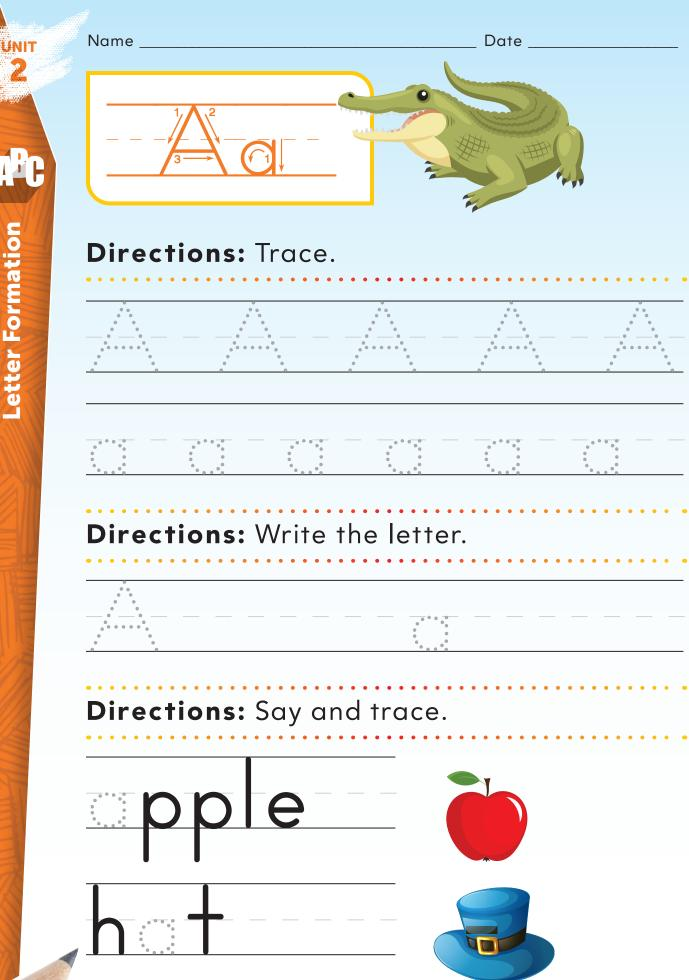
Last Line I am special, and so are you!



Directions: Count the number of words in the title. Count the number of syllables in each word. Say the sound of each first letter in the title. Now, point to the shortest word in the last line. Point to the longest word. Point to a word with *s*. Point to a word with *m*. Point to the exclamation point.

UNI

Reading



Letter Formation



Directions: Tell me a story about living in the green forest. What animals live with you? Are they your friends? What is the best part about living in the forest? Draw a picture of your story.

UNI


Speaking & Listening



•••••







Date

Directions: Focus on your well-being with these activities. Choose at least two to complete.

Staying Healthy

Tell three ways you can be safe outdoors. Then, go outside and have some safe fun!

Making Music

Think of something that makes you special. Make up a song about it. Sing your song!

Amazing Art

No one looks exactly like you! Draw a picture of yourself. Make sure your self-portrait is wearing your favorite clothes.

Hands-on Activities

UNI

Getting Active

Stand in front of a mirror. Watch your body as you balance on one foot. Then, touch your toes. Also, do arm circles.



<u>Sharon Coan</u>

Το

5

Publishing Credits

Rachelle Cracchiolo, M.S.Ed., Publisher Conni Medina, M.A.Ed., Managing Editor Jamey Acosta, Content Developer Dona Herweck Rice, Series Developer Robin Erickson, Multimedia Designer

Image Credits: p.3 ©iStock.com/ivanastar; pp.4, 12 (top) ©iStock.com/gldburger, (middle) ©iStock. com/gdagys, (bottom) ©iStock.com/-PureEye-Photo-; p.6 ©iStock.com/zayatssv; all other images from Shutterstock.

Library of Congress Cataloging-in-Publication Data

Coan, Sharon, author. How many toys? / Sharon Coan. pages cm Summary: "How many do you have? Count and you will know!"-- Provided by publisher. Audience: K to grade 3 ISBN 978-1-4938-2062-7 (pbk.) 1. Counting-Juvenile literature. I. Title. QA113.C6275 2016 513.2'11--dc23


2015011981

Teacher Created Materials

5301 Oceanus Drive Huntington Beach, CA 92649-1030 http://www.tcmpub.com

ISBN 978-1-4938-2062-7

© 2016 Teacher Created Materials, Inc.







4 toys






3 toys







7 toys











Words to Know





