Sample Pages from



Thanks for checking us out. Please call us at 800-858-7339 with questions or feedback or to order this product. You can also order this product online at **www.tcmpub.com/shell-education**.

For correlations to state standards, please visit www.tcmpub.com/teachers/correlations





180 DAYS of Reading for Kindergarten



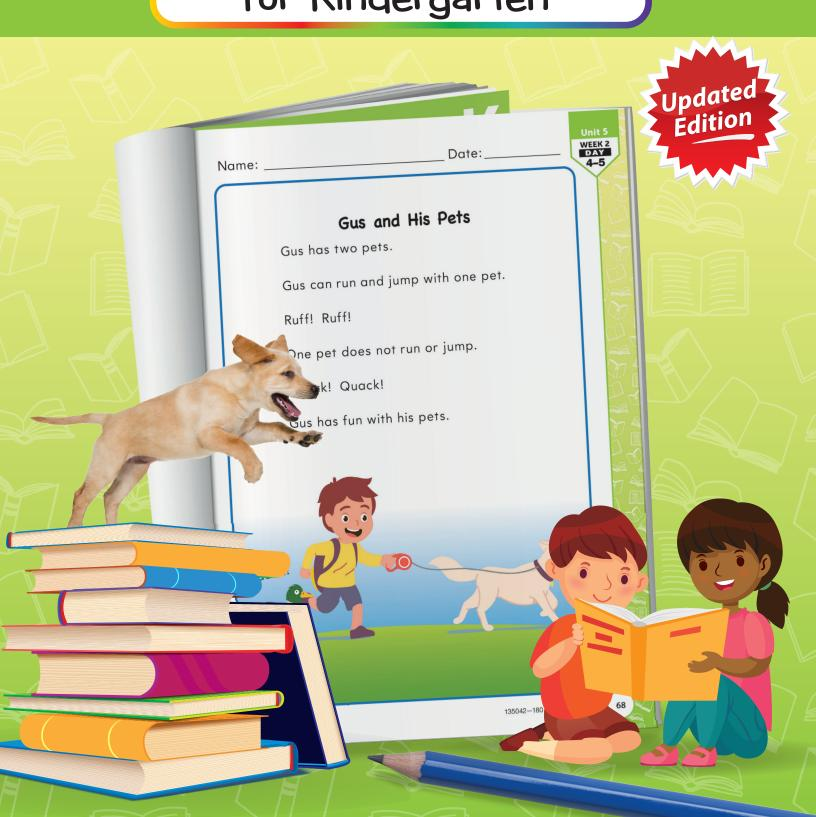


Table of Contents

Introduction

The Need for Practice 3	Unit 7
The Science of Reading 4	Unit 8
Text Selection 5	Unit 9
Activity Design 5	Unit 10
How to Use This Resource 6	Unit 11
Unit Structure Overview 6	Unit 12
Student Practice Pages 8	Unit 13
Instructional Options 9	Unit 14
Diagnostic Assessment	Unit 15
Using the Results to	Unit 16
Differentiate Instruction	Unit 17
Writing Rubric	Unit 18
180 Days of Practice	Appendix
Unit 1	Standards Correlations 227
Unit 2	Writing Rubric 229
Unit 3	References Cited 229
Unit 4	Answer Key 230
Unit 5	•
11-4	Digital Resources 240

Introduction

The Need for Practice

To be successful in today's reading classroom, students must deeply understand both concepts and procedures so that they can discuss and demonstrate their understanding. Demonstrating understanding is a process that must be continually practiced for students to be successful. According to Robert Marzano, "Practice has always been, and always will be, a necessary ingredient to learning procedural knowledge at a level at which students execute it independently" (2010, 83). Practice is especially important to help students apply reading comprehension strategies and word-study skills. *180 Days of Reading* offers teachers and parents a full page of reading comprehension and word recognition practice activities for each day of the school year.

Unit Structure Overview

This resource is organized into 18 units. Each two-week unit is organized in a consistent format for ease of use.

Week 1: Nonfiction

Day 1	Students read words and complete matching activities.
Dayı	Students read words and complete matering activities.

Day 2	Students read words and complete matching activities	20
Day Z	Students read words and complete matching activities	35.

Day 3	Students listen to and read phrases and sentences and complete matching or
	Students listen to and read phrases and sentences and complete matching or circling activities.

Day 4	Students listen to and read nonfictional text and answer multiple-choice questions.
	questions.

Day 5 Students reread the text from Day 4 and answer reading-response questions.

Week 2: Fiction

Day 2	Students read words and complete matching activities.
	Otagonio roda Wordo ana compieto matering activities.

- Day 3 Students listen to and read phrases and sentences and complete matching or circling activities.
- Day 4 Students listen to and read fictional text and answer multiple-choice questions.
- Day 5 Students reread the text from Day 4 and answer reading-response questions.




Unit Structure Overview

Paired Texts

State standards have brought into focus the importance of preparing students for college and career success by expanding their critical thinking and analytical skills. It is no longer enough for students to read and comprehend a single text on a topic. Rather, the integration of ideas across texts is crucial for a more comprehensive understanding of themes presented by authors.

Literacy specialist Jennifer Soalt has written that paired text are "uniquely suited to scaffolding and extending students' comprehension" (2005, 680). She identifies three ways in which paired fictional and nonfictional texts are particularly effective in increasing comprehension: through the building of background knowledge, the development of vocabulary, and the increase in student motivation (Soalt, 2005).

Each two-week unit in 180 Days of Reading for Kindergarten is connected by a common theme or topic. Packets of each week's or each unit's practice pages can be prepared for students.



During Week 1, students read nonfictional texts and answer questions.

During Week 2, students read fictional texts and answer questions.



Student Practice Pages

Practice pages reinforce grade-level skills across a variety of foundational reading concepts for each day of year. The questions are provided as full practice pages, making them easy to prepare and implement as part of a morning routine, at the beginning of each reading lesson, or as homework.


Days 1-3

8

Days 1 and 2 of each week follow a consistent format, with matching activities for single words.

Tracing lines are provided in earlier units to support emergent readers.





Day 3 of each week follows a consistent format, with matching and circling activities for phrases and sentences.


135042—180 Days of Reading © Shell Education

Student Practice Pages (cont.)

Days 4-5

Days 4 and 5 of each week follow a consistent format, with a longer text and full-color illustrations.





On day 4, students answer multiple-choice questions focused on reading comprehension.

On day 5, students use words and pictures to respond to reading-response prompts.



Instructional Options


180 Days of Reading is a flexible resource that can be used in various instructional settings for different purposes.

- Use these student pages as daily warm-up activities or as review.
- Work with students in small groups, allowing them to focus on specific skills. This setting also lends itself to partner and group discussions about the texts.
- Student pages in this resource can be completed during center times and as activities for early finishers.

9

Directions: Match the words to the pictures.





Directions: Circle the word for the picture. Write the word.





1. man



2. tan -----



3. fan



Directions: Circle the word for the picture. Write the word.

4.



van can



Name: _____ Date: _____

Directions: Listen to and read the sentences. Circle the short *a* words

1. The bat sat.



2. A bat can fly.



3. It has a fang.



Directions: Circle the short a word. Write the word.

4. Look at it hang.



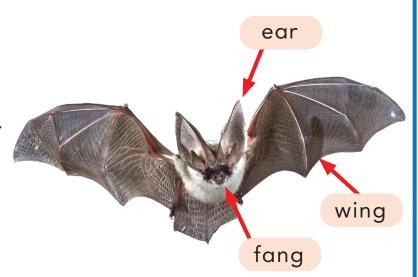
A Bat

This is a bat.

This is a bat fang.

This is a bat wing.

This is a bat ear.



A bat can be black. A bat can be tan.

A bat can fly. A bat can land. A bat can hang.



Unit 1
WEEK 1
DAY

Directions: Listen to and read "A Bat." Answer the questions.

- 1. What can a bat do?
 - (A) drive a van
 - B fly
 - c wear pants
- 2. What is this?



- (A) a fang
- B) a hat
- © a wing
- **3.** A bat can be _____.
 - (A) black
 - **B** purple
 - © pink
- 4. Which is another good title?
 - A Bat and a Dad
 - B) In the Trash
 - c All about Bats

Unit 1
WEEK 1
DAY
5 /

Name: _____ Date: _____

Directions: Listen to and read "A Bat" again. Draw a bat. Circle the parts of a bat in your drawing.

Parts of a Bat

fang wing ear