

Thanks for checking us out. Please call us at 800-858-7339 with questions or feedback or to order this product. You can also order this product online at **www.tcmpub.com/shell-education**.

For correlations to state standards, please visit www.tcmpub.com/teachers/correlations

# 180 Days of Reading for Third Grade

### This sample includes the following:

Cover (1 page)
Table of Contents (1 page)
How to Use This Book (6 pages)
Practice Page Item Analysis (2 pages)
Student Item Analysis (2 pages)
Week 1 Practice Pages (6 pages)
Answer Key (1 page)






PRACTICE - ASSESS - DIAGNOSE

Digital Resources Included Grade

# 180 Days of READING



# TABLE OF CONTENTS

Introduction and Research
How to Use This Book
Standards Correlations
Daily Practice Pages15
Answer Key231
References Cited
Contents of the Digital Resource CD239

# INTRODUCTION AND RESEARCH

### The Need for Practice

In order to be successful in today's reading classroom, students must deeply understand both concepts and procedures so that they can discuss and demonstrate their understanding. Demonstrating understanding is a process that must be continually practiced in order for students to be successful. According to Marzano, "practice has always been, and always will be, a necessary ingredient to learning procedural knowledge at a level at which students execute it independently" (2010, 83). Practice is especially important to help students apply reading comprehension strategies and word-study skills.

### **Understanding Assessment**

In addition to providing opportunities for frequent practice, teachers must be able to assess students' comprehension and word-study skills. This is important so that teachers can adequately address students' misconceptions, build on their current understanding, and challenge them appropriately. Assessment is a long-term process that often involves careful analysis of student responses from a lesson discussion, a project, a practice sheet, or a test. When analyzing the data, it is important for teachers to reflect on how their teaching practices may have influenced students' responses and to identify those areas where additional instruction may be required. In short, the data gathered from assessments should be used to inform instruction: slow down, speed up, or reteach. This type of assessment is called *formative assessment*.

# **HOW TO USE THIS BOOK**

180 Days of Reading for Third Grade offers teachers and parents a full page of daily reading comprehension and word-study practice activities for each day of the school year.

### Easy to Use and Standards Based


These activities reinforce grade-level skills across a variety of reading concepts. The questions are provided as a full practice page, making them easy to prepare and implement as part of a classroom morning routine, at the beginning of each reading lesson, or as homework. The weekly focus alternates between fiction and nonfiction standards.

Every third-grade practice page provides questions that are tied to a reading or writing standard. Students are given the opportunity for regular practice in reading comprehension and word study, allowing them to build confidence through these quick standards-based activities.

Question	Common Core State Standards
	Days 1–3
1–2	Reading Anchor Standard 1: Read closely to determine what the text says explicitly and to make logical inferences from it.
3	Reading Foundational Skills Standard: Know and apply grade-level phonics and word analysis skills in decoding words.
4–5	Reading Anchor Standard 4: Interpret words and phrases as they are used in a text, including determining technical, connotative, and figurative meanings, and analyze how specific word choices shape meaning or tone or Reading Anchor Standard 6: Assess how point of view or purpose shapes the content and style of a text.
	Day 4
1–2	Reading Anchor Standard 10: Read and comprehend complex literary and informational texts independently and proficiently or Reading Anchor Standard 6: Assess how point of view or purpose shapes the content and style of a text.
3	Reading Anchor Standard 1: Read closely to determine what the text says explicitly and to make logical inferences from it.
4-6	Reading Anchor Standard 2: Determine central ideas or themes of a text and analyze their development; summarize the key supporting details and ideas.
	Day 5
	Writing Anchor Standard 4: Produce clear and coherent writing in which the development, organization, and style are appropriate to task, purpose, and audience.

### **Using the Practice Pages**

Practice pages provide instruction and assessment opportunities for each day of the school year. The activities are organized into weekly themes, and teachers may wish to prepare packets of each week's practice pages for students. Days 1, 2, and 3 follow a consistent format, with a short piece of text and five corresponding items. As outlined on page 4, every item is aligned to a reading standard.




### **Using the Scoring Guide**

Use the scoring guide along the side of each practice page to check answers and see at a glance which skills may need more reinforcement.

Fill in the appropriate circle for each problem to indicate correct (Y) or incorrect (N) responses. You might wish to indicate only incorrect responses to focus on those skills. (For example, if students consistently miss items 2 and 4, they may need additional help with those concepts as outlined in the table on page 4.) Use the answer key at the back of the book to score the problems, or you may call out answers to have students self-score or peer-score their work.







A longer text is used for Days 4 and 5. Students answer more in-depth comprehension questions on Day 4 and complete a written response to the text on Day 5. This longer text can also be used for fluency practice (see page 7).

### **Writing Rubric**

Score students' written response using the rubric below. Display the rubric for students to reference as they write (writingrubric.doc; writingrubric.pdf).

Points	Criteria
	<ul> <li>Uses an appropriate organizational sequence to produce very clear and coherent writing</li> </ul>
4	<ul> <li>Uses descriptive language that develops or clarifies ideas</li> </ul>
	Engages the reader
	<ul> <li>Uses a style very appropriate to task, purpose, and audience</li> </ul>
	<ul> <li>Uses an organizational sequence to produce clear and coherent writing</li> </ul>
3	<ul> <li>Uses descriptive language that develops or clarifies ideas</li> </ul>
3	Engages the reader
	<ul> <li>Uses a style appropriate to task, purpose, and audience</li> </ul>
	<ul> <li>Uses an organizational sequence to produce somewhat clear and</li> </ul>
	coherent writing
2	<ul> <li>Uses some descriptive language that develops or clarifies ideas</li> </ul>
	<ul> <li>Engages the reader in some way</li> </ul>
	<ul> <li>Uses a style somewhat appropriate to task, purpose, and audience</li> </ul>
	<ul> <li>Does not use an organized sequence; the writing is not clear or coherent</li> </ul>
1	<ul> <li>Uses little descriptive language to develop or clarify ideas</li> </ul>
1	<ul> <li>Does not engage the reader</li> </ul>
	<ul> <li>Does not use a style appropriate to task, purpose, or audience</li> </ul>
0	Offers no writing or does not respond to the assignment presented

### **Developing Students' Fluency Skills**

### What Is Fluency?

According to the National Reading Panel Report, there are five critical factors that are vital to effective reading instruction: phonemic awareness, phonics, fluency, vocabulary, and comprehension (2000). Rasinski (2006) defines fluency as "the ability to accurately and effortlessly decode the written words and then to give meaning to those words through appropriate phrasing and oral expression of the words." Wolf (2005) notes that the goal of developing fluency is comprehension rather than the ability to read rapidly. Becoming a fluent reader is a skill that develops gradually and requires practice. Reading text repeatedly with a different purpose each time supports the development of fluency in young children (Rasinski 2003).

### **Assessing Fluency**

Fluent readers read accurately, with expression, and at a good pace. A Fluency Rubric along with detailed instructions for scoring and keeping oral reading records is included on the Digital Resource CD (fluency.pdf).

The table below lists fluency norms by grade level (Rasinski 2003):

Student Fluer	ncy Norms Based On V	Words Correct Per Mir	nute (WCPM)
Grade	Fall	Winter	Spring
1	_	_	60 wcpm
2	53	78	94
3	79	93	114
4	99	112	118
5	105	118	128
6	115	132	145

### **Diagnostic Assessment**

Teachers can use the practice pages as diagnostic assessments. The data analysis tools included with the book enable teachers or parents to quickly score students' work and monitor their progress. Teachers and parents can see at a glance which reading concepts or skills students may need to target in order to develop proficiency.

After students complete a practice page, grade each page using the answer key (pages 231–237). Then, complete the Practice Page Item Analysis for the appropriate day (pages 10–11, or pageitem1.pdf and pageitem2.pdf) for the whole class, or the Student Item Analysis (pages 12–13, or studentitem1.pdf and studentitem2.pdf) for individual students. These charts are also provided as both Microsoft Word® files and as Microsoft Excel® files. Teachers can input data into the electronic files directly on the computer, or they can print the pages and analyze students' work using paper and pencil.

### To complete the Practice Page Item Analyses:

- Write or type students' names in the far-left column. Depending on the number of students, more than one copy of the form may be needed, or you may need to add rows.
- The item numbers are included across the top of the charts. Each item correlates with the matching question number from the practice page.
- For each student, record an *X* in the column if the student has the item incorrect. If the item is correct, leave the item blank.
- If you are using the Excel file, totals will be automatically generated. If you are using the Word file or if you have printed the PDF, you will need to compute the totals. Count the *X*s in each row and column and fill in the correct boxes.

### To complete the Student Item Analyses:

- Write or type the student's name on the top row. This form tracks the ongoing progress of each student, so one copy per student is necessary.
- The item numbers are included across the top of the chart. Each item correlates with the matching question number from the practice page.
- For each day, record an *X* in the column if the student has the item incorrect. If the item is correct, leave the item blank.
- If you are using the Excel file, totals will be automatically generated. If you are using the Word file or if you have printed the PDF, you will need to compute the totals. Count the *X*s in each row and column and fill in the correct boxes.

### Using the Results to Differentiate Instruction

Once results are gathered and analyzed, teachers can use the results to inform the way they differentiate instruction. The data can help determine which concepts are the most difficult for students and which need additional instructional support and continued practice. Depending on how often the practice pages are scored, results can be considered for instructional support on a daily or weekly basis.

### Whole-Class Support

The results of the diagnostic analysis may show that the entire class is struggling with a particular concept or group of concepts. If these concepts have been taught in the past, this indicates that further instruction or reteaching is necessary. If these concepts have not been taught in the past, this data is a great preassessment and demonstrates that students do not have a working knowledge of the concepts. Thus, careful planning for the length of the unit(s) or lesson(s) must be considered, and additional frontloading may be required.

### Small-Group or Individual Support

The results of the diagnostic analysis may show that an individual or small group of students is struggling with a particular concept or group of concepts. If these concepts have been taught in the past, this indicates that further instruction or reteaching is necessary. Consider pulling aside these students while others are working independently to instruct further on the concept(s). Teachers can also use the results to help identify individuals or groups of proficient students who are ready for enrichment or above-grade-level instruction. These students may benefit from independent learning contracts or more challenging activities. Students may also benefit from extra practice using games or computer-based resources.

### **Digital Resource CD**

The Digital Resource CD provides the following resources:

- Standards Correlations Chart
- Reproducible PDFs of each practice page
- Directions for completing the diagnostic Item Analysis forms
- Practice Page Item Analysis PDFs, Word documents, and Excel spreadsheets
- Student Item Analysis PDFs, Word documents, and Excel spreadsheets
- Fluency Assessment directions and rubric

# PRACTICE PAGE ITEM ANALYSIS DAYS 1-3

following: (1) which items were missed per student; (2) the total correct score for each student; and (3) the total number of **Directions:** Record an *X* in cells to indicate where students have missed questions. Add up the totals. You can view the students who missed each item.

Week: Day:	Item #	1	2	က	4	73	# correct
Student Name	Name						
Sample Student			×			×	3/5
	# of students missing each question						

# PRACTICE PAGE ITEM ANALYSIS DAYS 4-5

following: (1) which items were missed per student; (2) the total correct score for each student; and (3) the total number of **Directions:** Record an *X* in cells to indicate where students have missed questions. Add up the totals. You can view the students who missed each item.

Week: Day:	Item #	1	2	က	4	22	9	# correct	Written Response
Student Name									
Sample Student			×			×	×	9/6	w
# of students missing each question	dents missing each question								
									Written Response Average:

# STUDENT ITEM ANALYSIS DAYS 1-3

**Directions:** Record an *X* in cells to indicate where the student has missed questions. Add up the totals. You can view the following: (1) which items the student missed; (2) the total correct score per day; and (3) the total number of times each item was missed.

Studen	t Name:	Sample Stude	ent				
Ite	m	1	2	3	4	5	# correct
Week	Day						
1	1		X			X	3/5
	. •						
To	tal						

# STUDENT ITEM ANALYSIS DAYS 4-5

**Directions:** Record an *X* in cells to indicate where the student has missed questions. Add up the totals. You can view the following: (1) which items the student missed; (2) the total correct score per day; and (3) the total number of times each item was missed.

tem 1 Veek  1	X X	3 4	X	6 X	# correct  3/6	3
	X		X	X	3/6	3
	X		X	X	3/6	3
				l		
Total	1 1					Vritten Response

Average:

# **DIRECTIONS**

Read the text and then answer the questions.

Sean was going on a plane to visit his uncle. It was the first time he had ever been on a plane alone. Sean was old enough to fly by himself. He knew which people to ask for help if he needed it. He had already met the flight attendants. His mom had packed a bag with games and snacks for the short flight. Sean smiled with satisfaction as he sat on the plane by himself, and he was ready to go!

- 1. What is the text about?
- A This is a story about a plane carrying only one passenger.
- B This is a story about a child traveling alone on a plane to visit family.
- This is a story about feeling lonely on an airplane trip.
- D This is a story about a passenger wanting to be left alone on a plane.
- 2. What is the setting?
- A Sean's house
- B a park
- © a grocery store
- an airport

- 3. Which word has the same blend as *plane*?
- A upload
- B apple
- © plate
- apply
- 4. What is the definition of attendants?
- A servants
- B workers who serve or help the public
- © people who sell tickets
- D people who fly planes
- 5. Which is a synonym for satisfaction?
- A happiness
- B sadness
- © loneliness
- grumpiness

### SCORE

- 1. YN
- 2. (Y) (N)
- 3. (Y) (N)
- 4. (Y) (N)
- 5. **YN** 
  - \_\_\_ / 5 Total

NAME:\_\_\_\_\_\_DATE:\_\_\_\_

Sasha really wanted to buy a present for her sister. She had saved up money and set it aside. She knew her sister wanted a stuffed bear. Sasha rode her bike to a nearby store. She looked around. Finally, she pulled out a bear that was perfect. Sasha gave it to her sister. Her sister's face lit up

**DIRECTIONS** 

Read the text and then answer the questions.

### **SCORE**

- 1. (Y) (N)
- 2. (Y)(N)
- 3. (Y) (N)
- 4. YN
- 5. (Y) (N)
- \_\_\_\_ / 5 Total

1. Which title would best fit this text?

A Saving Money

like fireworks.

- B A Special Birthday Gift
- © Happy Sisters
- D Riding My Bike

2. What is one setting for this text?

- A a playground
- B a store
- © a restaurant
- a birthday party

Which word has the same vowel sound as *bike*?

- A bit
- B type
- © tick
- D bring

Which word from the text means *nearby*?

- A aside
- B perfect
- © close
- D buy

5. What is an example of a simile in this text?

- (A) set it aside
- B lit up like fireworks
- © bear that was perfect
- **D** to a nearby store

NAME:\_\_\_\_\_\_DATE:\_\_\_\_\_

**DIRECTIONS** 

Read the text and then answer the questions.

Brady keeps all of his sports gear in order in his room. He has jerseys for all three sports that he plays. These include basketball, soccer, and baseball. He has practice clothes for these sports, too. Brady is also in charge of the equipment. He has a ball, water bottles, and shin guards for soccer. He also has a baseball glove and a bat. These sports require a lot of items!

- 1. Which title would tell a reader more about this text?
- A Staying Organized
- B Sports Gear
- © Brady's Dilemma
- D Jerseys
- 2. What is the setting of this text?
- (A) a baseball field
- B at soccer practice
- © Brady's room
- D the sporting goods store
- 3. Which word has the same vowel sound as room?
  - (A) love
- B food
- © took
- hood

- 4. Which of these words mean the same thing?
- (A) all and includes
- B keep and order
- © need and require
- items and sports
- 5. Which word best describes the language used in this text?
- (A) dramatic
- B fancy
- © conversational
- informative

### SCORE

- 1. (Y) (N)
- 2. (Y) (N)
- 3. (Y) (N)
- 4. (Y) (N)
- 5. Y N
  - \_\_\_ / 5 Total



NAME:	DATE:
NAME:	DAIF:

# **Sending Thanks**

March 10, 2012

Dear Grandma,

I wanted to write you a note to say thank you for my present. It came in the mail yesterday, the day before my birthday. I love the books! How did you know that I was reading the series on ancient Egypt? Did my dad tell you that I am interested in that topic?

I also loved the soccer clothes. My spring season starts in a few weeks, and I can wear these clothes for my weekly soccer practice. I really hope I score a few goals this season. I'm going to work really hard to try to make that happen.

When will you be able to visit me here? I miss you so much and hope we can see each other soon. I know the plane ride can be a long one, but I really hope that I see you.

Did my mom tell you that I am almost done with third grade? I have only six more weeks until summer vacation, and I can't wait for the break. We are going camping at the river. I am so excited to jump into the water with the rope swing. That is the best!

I love you, Grandma. Thanks again for my birthday presents.

Sincerely,

Greta

NAME:\_\_\_\_\_\_DATE:\_\_\_\_\_

# DIRECTIONS

Read "Sending Thanks" and then answer the questions.

- 1. Think about the title. Which prediction is the most accurate for the letter?
- A character has to say thank you but does not want to.
- B This is a thank-you letter to a family member.
- © A character sends thank-you flowers instead of a card.
- A character tells another person thank you in person.
- 2. What message is the author sending to readers?
- A Summer vacation always includes camping.
- B Grandmothers live far away.
- © Thank-you notes are important.
- Soccer is a brutal competition.
- 3. Who might make a connection to Greta's experience?
- A a person who loves summer
- B a child who does not like camping
- a child who has to write thank-you notes after Christmas
- D a person who plays soccer

- 4. Which statement is true about Greta?
- A She loves her grandma.
- B She likes ancient Egypt.
- © She has good manners.
- all of the above
- 5. What lesson could a reader learn from this letter?
- A Sending a thank-you note to a grandparent is a kind thing to do.
- B Birthdays involve lots of presents.
- © Grandchildren are spoiled.
- D Summer vacation is a time to relax.
- 6. What other type of text would be most like this text?
- A a biography about the president
- B a nonfiction text about ancient Egypt
- a newspaper article about rope swings
- a fictional story about a young girl who makes cards for her friends

### SCORE

- 1. (Y) (N)
- 2. (Y) (N)
- 3. (Y) (N)
- 4. YN
- 5. Y N
- 6. YN
- \_\_\_/6

Total

SCORE

\_\_\_/4

NAME:	DATE:	
IRECTIONS	Reread the text "Sending Thanks." Then, read and respond on the lines below.	I the promp
	ft that someone has given you. Write a short that on. Make sure to include why you liked the gift.	ank-you

# **ANSWER KEY**

### Week 1

### Day 1

- 1. B
- 2. D
- 3. C
- 4. B 5. A

### Day 2

- 1. B
- 2. B
- 3. B
- 4. C
- 5. B

### Day 3

- 1. B
- C
- 3. B
- 4. C
- 5. D

### Day 4

- 1. B
- C
- 3. C
- 4. D 5. A
- 6. D

### Day 5

Responses will vary.

### Week 2

### Day 1

- 1. B
- 2. A
- 3. B
- 4. B
- 5. B

### Day 2

- 1. A
- 2. B
- 3. A
- 4. B
- 5. D

### Day 3

- 1. C 2. B
- В
- 4. Α
- 5. D

### Day 4

- 1. C
- 2. C
- В 3.
- 4. C
- 5. C
- 6. B

### Day 5

Responses will vary.

### Week 3

### Day 1

- 1. B
- 2. B
- 3. C
- 4. B
- 5. C

### Day 2

- 1. B
- 2. C
- 3. C
- 4. B
- 5. C

### Day 3

- 1. B
- 2. D
- 3. B
- 4. A
- 5. C

### Day 4

- 1. A
- 2. D
- 3. C
- 4. B
- 5. C
- 6. C

### Day 5

Responses will vary.

### Week 4

### Day 1

- 1. D
- 2. B 3. A
- 4. D
- 5. B

### Day 2

- 1. C
- 2. B 3. A
- 4. C
- 5. A

### Day 3

- 1. B
- 2. B 3. B
- 4. A 5. A

### Day 4

- 1. C
- C 2.
- 3. A
- 4. A
- 5. A
- 6. C

### Day 5

Responses will vary.

### Week 5

## Day 1

- 1. C
- 2. B
- 3. A
- 4. C 5. C

### Day 2

- 1. B 2. В
- 3. В
- 4. C 5. D

### Day 3

- 1. C
- 2. B 3. A
- 4. D 5. B

### Day 4

- 1. C
- 2. B
- 3. C 4. C
- 5. D
- 6. D

Day 5

Responses will vary.

# Week 6

- Day 1
  - 1. A 2. C
  - 3. D
  - 4. C
  - 5. A

### Day 2

- 1. A
- 2. B
- 3. C
- 4. B 5. A

### Day 3

- 1. C
- 2. C
- 3. B 4. A
- 5. A