Sample Pages from



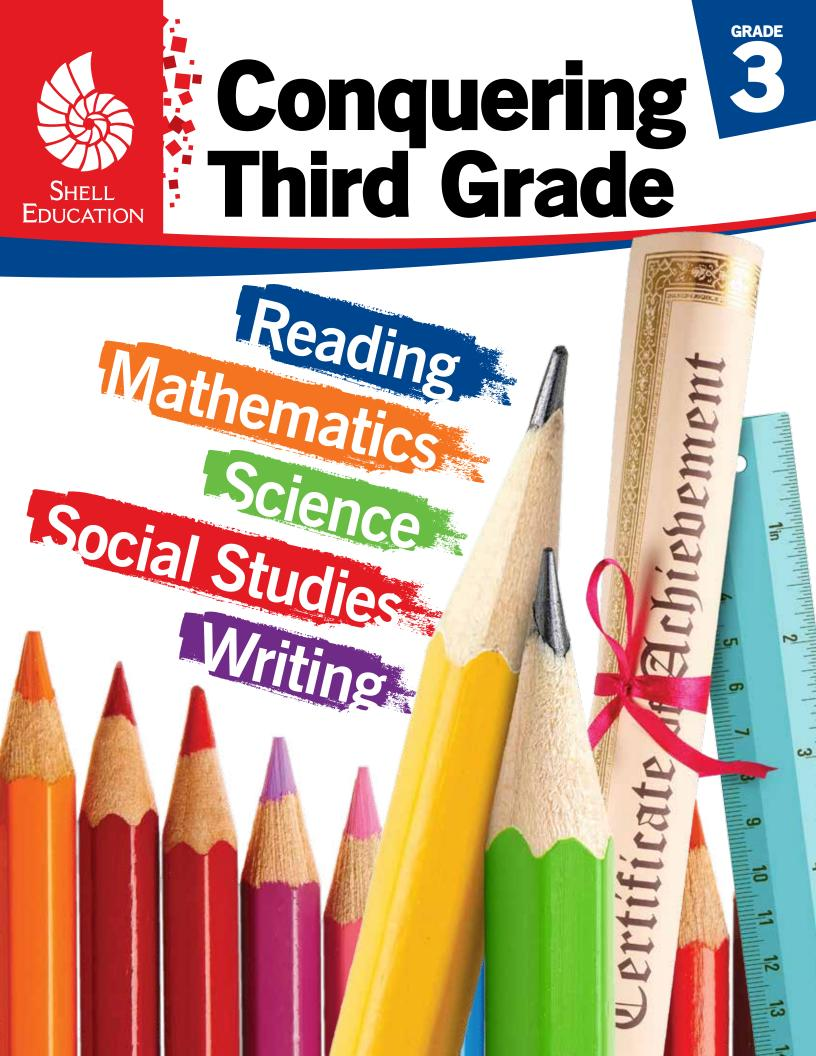
a division of Teacher Created Materials

Thanks for checking us out. Please call us at 877-777-3450 with questions or feedback, or to order this product. You can also order this product online at www.tcmpub.com/shell-education.

For correlations to State Standards, please visit: www.tcmpub.com/teachers/correlations

Shell Professional and Strategy Resources: www.tcmpub.com/teachers/professional-resources/correlations





# **Table of Contents**

#### Introduction

Family Letter							 4
Suggested Family	/ Acti	viti	es.				 5

#### Unit 1

Language Arts
Mathematics 13–16
Social Studies 17
Science
Critical Thinking 19
Game 20
Extension Activities

#### Unit 2

Language Arts	22–27
Mathematics	28-31
Social Studies	32
Science	33
Critical Thinking	34
Game	
Extension Activities	36

#### Unit 3

Language Arts 37–4	-2
Mathematics	6
Social Studies 4	-7
Science	8
Critical Thinking 4	9
Game	60
Extension Activities	51

#### Unit 4

Language Arts	52-57
Mathematics	
Social Studies	
Science	
Critical Thinking	64
Game	65
Extension Activities	66

#### Unit 5

Language Arts	67–72
Mathematics	73–76
Social Studies	77
Science	78
Critical Thinking	79
Game	80
Extension Activities	81

#### Unit 6

Language Arts	82–87
Mathematics	88–91
Social Studies	92
Science	93
Critical Thinking	94
Game	95
Extension Activities	96

#### Unit 7

Language Arts	97–102
Mathematics	103–106
Social Studies	107
Science	108
Critical Thinking	109
Game	110
Extension Activities	111

#### Unit 8

Language Arts112–117	7
Mathematics	1
Social Studies 122	2
Science	3
Critical Thinking	1
Game	5
Extension Activities 126	5

#### Unit 9

Language Arts	2
Mathematics	6
Social Studies	7
Science	8
Critical Thinking13	9
Game	0
Extension Activities 14	1

#### Unit 10

Language Arts	142-147
Mathematics	148–151
Social Studies	152
Science	153
Critical Thinking	
Game	155
Extension Activities	156

#### Appendix

Answer Key	157
Skills and Standards in This Book	165
Certificate of Achievement	168

#### **Dear Family,**

Welcome to *Conquering Third Grade*. Third grade will be an exciting and challenging year for your child. This book is designed to supplement the concepts your child is learning in third grade and to strengthen the connection between home and school. The activities in this book are based on today's standards and provide practice in reading, word study, language, writing, mathematics, social studies, and science. It also features fun, yet challenging, critical-thinking activities and games. In addition to the activity sheets in this book, the end of each section also provides engaging extension activities.

Your child should complete one unit per month, including the extension activities. This will allow your child to think about grade-level concepts over a longer period of time. This also ensures that the book can be completed in one school year.

Keep these tips in mind as you work with your child this year:

- Set aside specific times each week to work on the activities.
- Have your child complete one or two activities each time, rather than an entire unit at one time.
- Keep all practice sessions with your child positive and constructive. If the mood becomes tense or you and your child get frustrated, set the book aside and find another time to practice.
- Help your child with instructions, if necessary. If your child is having difficulty understanding what to do, work through some of the problems together.
- Encourage your child to do his or her best work, and compliment the effort that goes into learning.

Enjoy the time learning with your child during third grade. Summer will be here before you know it!

Sincerely,

#### **The Shell Education Staff**

**Directions:** Read the text, and answer the questions.

. . . . . . . . . . . .

# **Planning a Party**

"Planning a birthday party is hard," thought Jenna. She could not pick which friends to invite. Jenna was having a slumber party, so her parents thought she should only have a few guests. It was hard to narrow down her list. Jenna had friends at school and from her soccer team. She had friends from summer camp, too. She did not know how to include everyone in one event.

- 1 Which word or phrase tells the reader the most about this text?
  - (A) summer
  - Ifriends
  - © slumber party
  - soccer
- Which new title best describes the main idea?
  - (A) "Making a List"
  - <sup>B</sup> "A Hard Choice"
  - © "Jenna's Day"
  - "A Great Party"
- 3 Which word has the same vowel sound as *have*?

  - B haze
    paid

- 4 Which sentence best describes this text?
  - A The text describes a funny situation.
  - B The text details an event.
  - The text describes a problem.
  - The text lists steps in a certain order.
- What word best describes how Jenna is feeling?
  - A happy
  - stubborn
  - confused
  - 🗩 sad

UNE

Reading

Directions: Read the text, and answer the questions.

# A Good Way to Stay Healthy

One way to stay healthy is to get enough vitamins. Vitamins are found in healthy foods. They help our bodies work well. It is always best to get vitamins from food. But it can be hard to get enough from food alone. A pill can also be taken. It has nutrients inside. A vitamin a day can keep the doctor away.

- Which word best summarizes this text?
  - (A) vitamins
  - B doctor
  - ⓒ foods
  - inside
- 2 What is the main idea of the text?
  - A Vitamins are only found in food.
  - Vitamins help you stay healthy.
  - © Doctors want you to take vitamins.
  - Vitamins are only for adults.

- **3** Which word has a vowel sound like the word *pill*?
  - A krillB dialB bull
- Which word is the antonym of *away*?
  - (A) inside (C) stay
  - here
     D taken
- 5 *A vitamin a day can keep the doctor away* is closely related to which popular saying?
  - It's raining cats and dogs.
  - Another day, another dollar.
  - ⓒ She is in hot water.
  - An apple a day keeps the doctor away.

INIT

Reading

**Directions:** Look at each pair of words in the first chart. Decide how the first word was changed before adding *-ing*. Write either *no change*, *drop the e*, or *double the consonant*. In the second chart, write the word with *-ing*, and then write how you changed it.

Word	Word with <i>—ing</i>	Change
1 believe	believing	
2 have	having	
<b>3</b> read	reading	
4 run	running	
5 decide	deciding	

Word	Word with <i>—ing</i>	Change
6 sit		
<b>7</b> depend		
8 make		
9 forget		
🛈 take		

UNI


Spelling

**Directions:** Circle the word in each set that is spelled correctly.

0	lateley	latly	lately
2	really	realy	realley
3	briteness	brightness	brightniss
4	finding	fynding	findeing
5	bushs	bushs'	bushes
6	benches	benchs	benchus
7	cryes	crys	cries
8	droppt	droped	dropped
9	diveing	diving	dyving
0	happely	happyly	happily

ÜNIT

**Directions:** Think about a time you celebrated a holiday. Write the name of the holiday in the center circle. Then, write notes about the event in the outer circles. Be sure to include whom you celebrated with and what happened.



UNI 3

Writing

**Directions:** Think about a holiday you have celebrated. Write a narrative describing the celebration. Include at least two lines of dialogue. Use your notes on page 41 to help you.

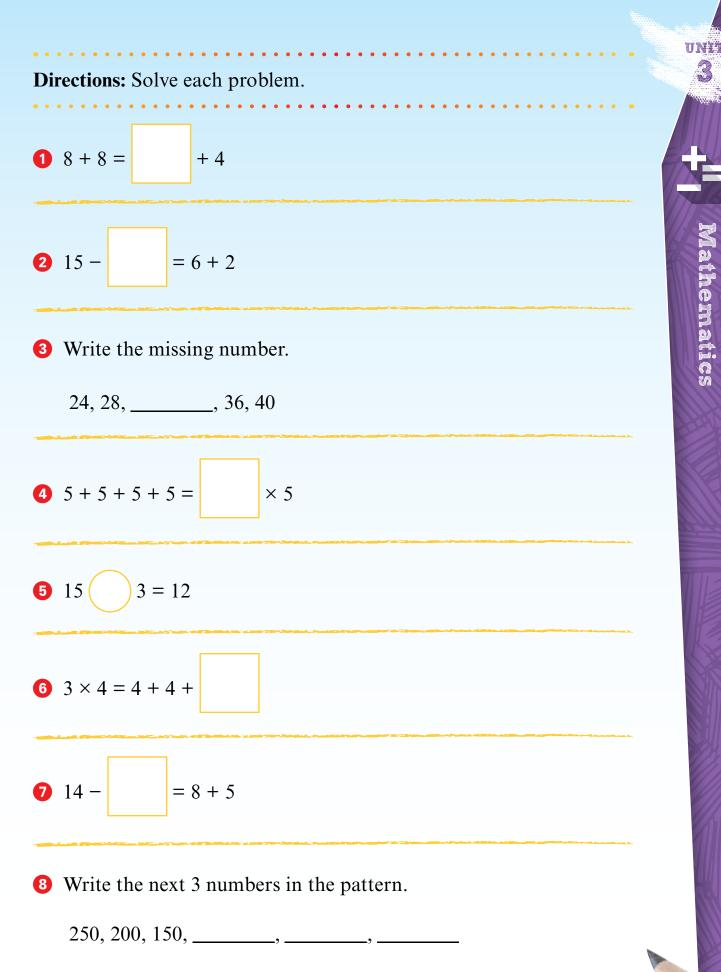
**Remember!** 

A strong narrative paragraph:

- includes an introductory and a concluding sentence
- uses sensory details to describe the experience
- makes it sound like a story

INIT

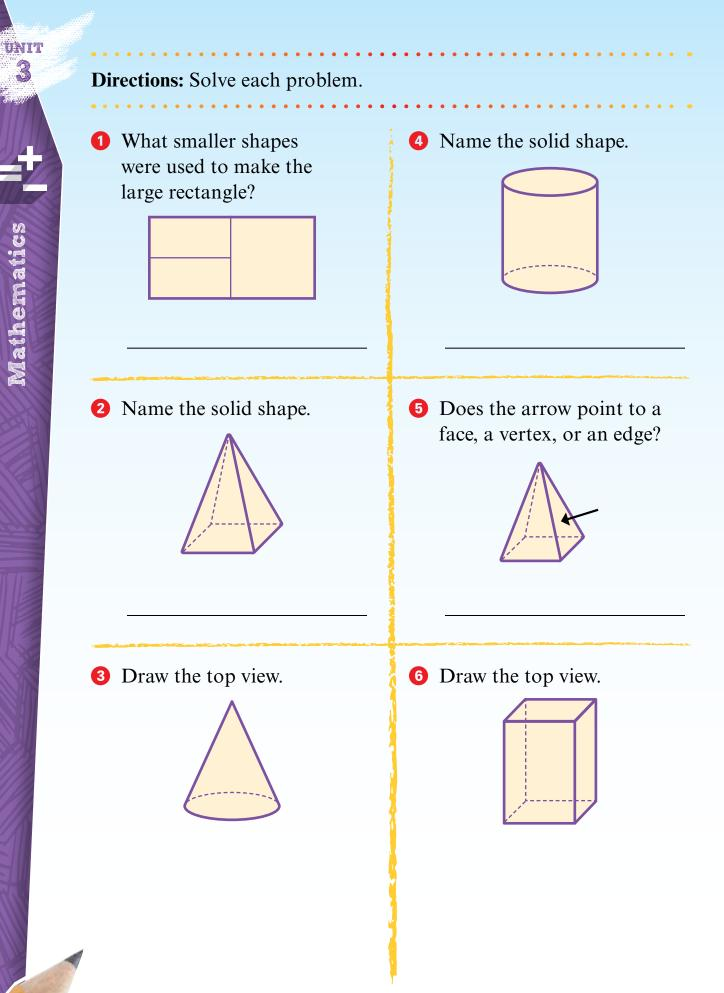
Writing



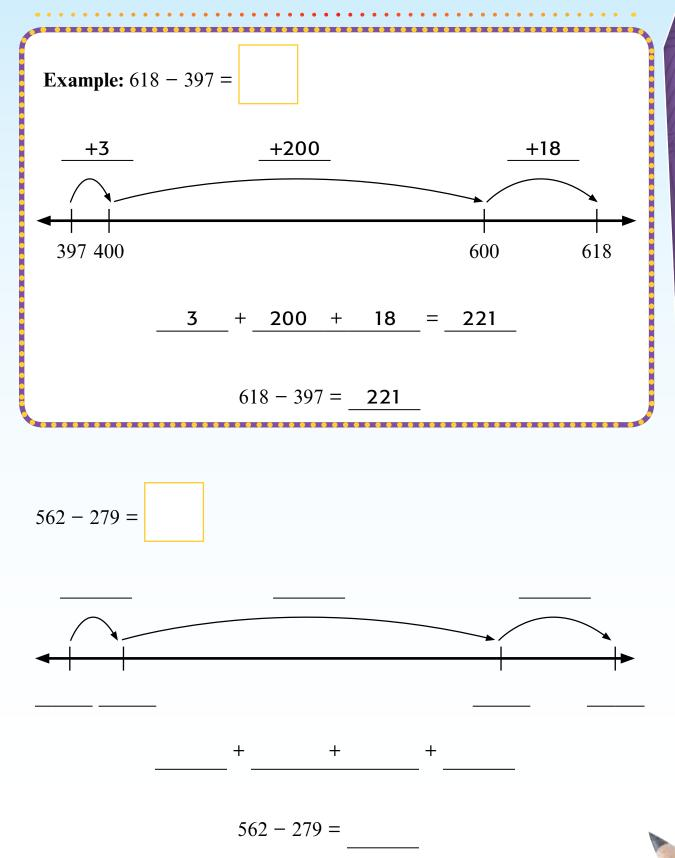
© Shell Education

43

3



**Directions:** Look at the example. Then, solve the problem using the number line.



UNH 3

**Problem Solving** 

Directions: Show two ways to solve the problem.

1 On Monday, a flower shop had 740 roses. By Saturday, there were 329 roses left. How many roses did the flower shop sell?

Strategy 2	2
------------	---

**Strategy 1** 

**2** Which strategy do you like better? Explain your reasoning.

INIT

**Directions:** Study the terms in the Word Bank. Look up any terms you don't know. Then, write the terms in the correct columns to show if the person or group makes or enforces rules. Some terms may appear in both columns.



Makes Rules	Enforces Rules

UNI

**Directions:** Follow the steps in this experiment to discover when the sun rises and sets.

#### What You Need

5 consecutive days of your local weather forecast

#### What to Do

NIT

Science V

1 Look at your local weather forecast. You can find this in a newspaper, or you can ask an adult to help you find it online. Record the time of sunrise and sunset each day.

Date	Sunrise	Sunset

**2** What season is it right now?

**3** What do you notice about the sunrise and sunset times?

Directions: Solve each riddle.

**1** I am a number between 80 and 100. If you divide me by 3, you get 30. What am I?

**2** I am a number between 50 and 60. I have 4 ones. What am I?

- **3** I am an odd number. If you multiply me by myself, you get 49. What am I?
- 4 I am an even number. I am greater than 35 but less than 38. What am I?
- **5** I am a number equal to the number of cents in one quarter, one dime, and 3 pennies. What am I?
- 6 I am an odd number. If you add 49 to me, you get 124. What am I?

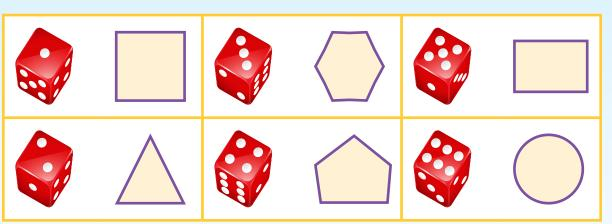






**Directions:** Work with a partner. Take turns rolling a number cube. Match your roll to one of the shapes in the chart. Draw this shape in the space below the chart. Use the shapes you draw to make a funny picture. Roll at least 10 times.

Shapes



1	•

INIT

Game

# Spelling Activity

Write the spelling words from page 39 in your best cursive handwriting.

## Writing Activity

Make up a fictional holiday. Write a narrative about you celebrating this holiday with your friends and family.

### **Mathematics Activity**

Look for shapes in the world around you. Keep track of the shapes you see, and make a chart to show which shapes you see more than the others. Challenge yourself to make a graph with the data you collected.

### **Science Activity**

Ask an adult to help you look up the sunrise and sunset times in your area for different seasons. What do you notice?

## **Critical-Thinking Activity**

Write your own number riddles like those on page 49. See if someone can solve your riddles.

## **Listening-and-Speaking Activity**

Interview a person in your home who makes the rules for your family. Ask him or her to explain why those rules were made and how he or she enforces them.



